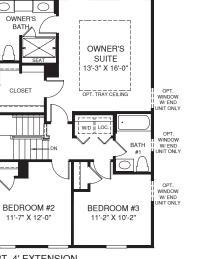
WEXFORD





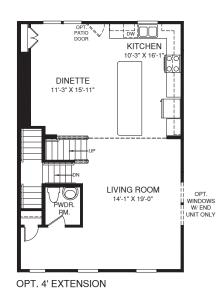






OWNER'S BATH CLOSET CLO

UPPER LEVEL



KITCHEN 10'-3" X 12'-1"

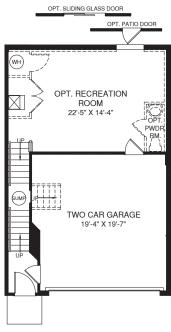
LIVING ROOM

14'-1" X 19'-0

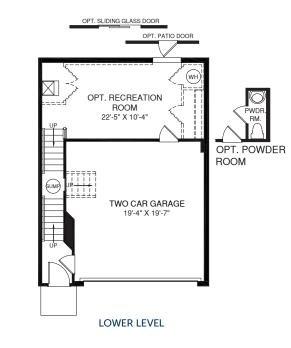
OPT. WINDOWS W/ END UNIT ONLY

PATIO

DINETTE 11'-3" X 11'-11"



OPT. 4' EXTENSION



Although all illustrations and specifications are believed correct at the time of publication, the right is reserved to make changes, without notice or obligation. Windows, doors, ceilings, and room sizes may vary depending on the options and elevations selected. Optional items indicated are available at additional cost. This brochure is for illustrative purposes only and not part of a legal contract. It is recommended that the architectural blueprints be reserved for further clarification of features are shown. These ask our Sales and Marketing Representative for complete information. Elevations shown are artist's concepts. Roor plans may vary per elevation. Ryan Homes reserves the right to make changes without notice or prior obligation.

MAIN LEVEL

