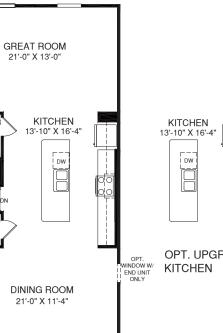
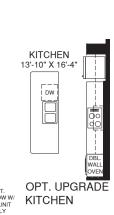
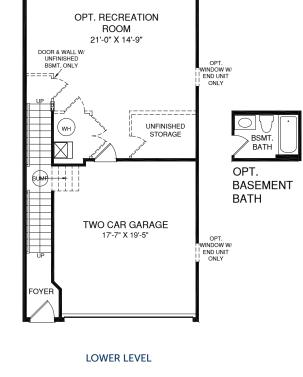
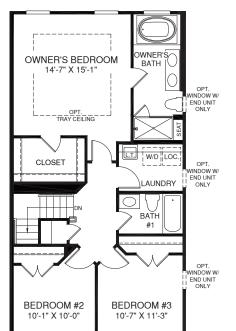
Ð







OPT. SLIDING GLASS DOOR W/ WINDOW



UPPER LEVEL

OPT. SLIDING GLASS DOOR

POWDEF ROOM

BASEMENT LEVEL ENTRY WITH FRONT GARAGE

SCHUBERT



Although all illustrations and specifications are believed correct at the time of publication, the right is reserved to make changes, without notice or obligation. Windows, doors, ceilings, and room sizes may vary depending on the options and elevations selected. Optional items indicated are available at additional cost. This brochure is for illustrative purposes only and not part of a legal contract. It is recommended that the architectural blueprints be reserved for further clarification of legal contract. It is recommended that the architectural blueprints be reserved for further clarification of legal. RY0720SBT0Dv02BLF NJC LD

